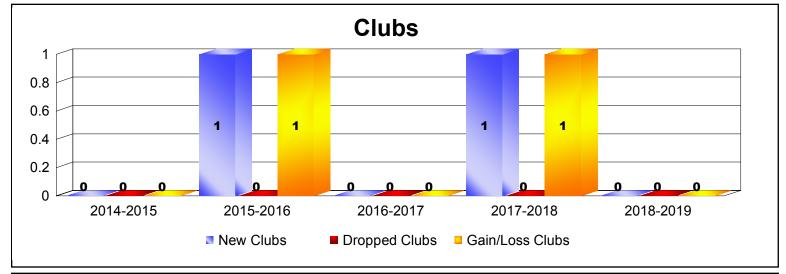
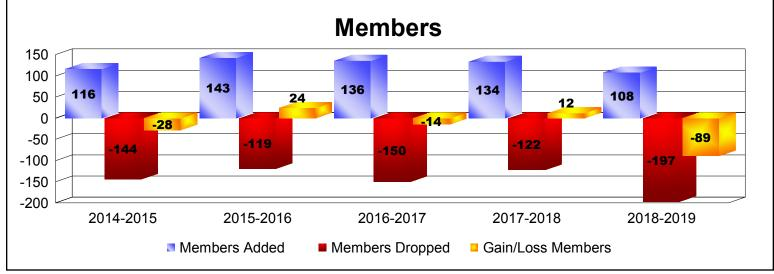
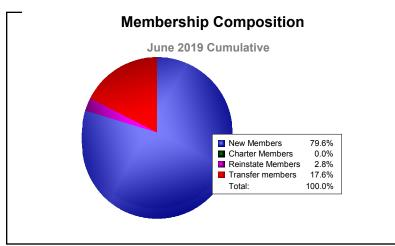
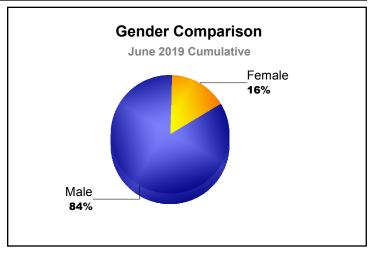
District 110BN As of June 2019 Cumulative

Year	New Clubs	Dropped Clubs	Gain/ Loss Clubs	New Members	Charter Members	Reinstate Members	Transfer Members	Total Member Added	Total Members Dropped	Gain/ Loss Members
2014-2015	0	0	0	109	0	6	1	116	-144	-28
2015-2016	1	0	1	109	21	7	6	143	-119	24
2016-2017	0	0	0	129	0	3	4	136	-150	-14
2017-2018	1	0	1	100	22	4	8	134	-122	12
2018-2019	0	0	0	86	0	3	19	108	-197	-89
Average	0	0	0	107	9	5	8	127	-146	-19









MBR0065 Page 1 of 1 10/3/2019 3:08:16PM